
We live in a bar-coded world that drives supply chains

The Nourish to Flourish Database contains over 190,000 unique UPCs, GTINs and bar codes for branded and generic products that are updated continuously via GDSN





Even small farms selling wholesale fresh produce use bar codes to meet GAP requirements for safety and traceability





GTINs on cases provide data for GDSN Connect algorithms to display attributes for commercial, USDA Foods (Direct Delivered and branded Processed End Products).

Barcodes (UPCs and GTINS) unlock standardized attributes needed by K-12 Operators for daily use

- Published and continuously updated to the Nourish to Flourish Database with data from multiple sources for a 360 view of each unique product
- Includes growers, manufacturers/ processors, distributors, USDA, FDA and other official data sources.
 inTEAM can assist with local supplier outreach we know the territory

Incomplete Product Data

CEREAL, CIN TOAST CRC WGR

Pack Size: 60/2 OZ Net Weight (Lbs): 7.5





Enhanced with Complete GDSN Data

Cinnamon Toast Crunch(TM) Cereal 25% Less

Sugar Single Serve K12 2oz Eq Grain

Pack Size: 60/2 OZ
Net Weight (Lbs): 7.5
Brand: Toast Crunch
GTIN: 10016000148861

Mfr. Product ID: 16000-14886

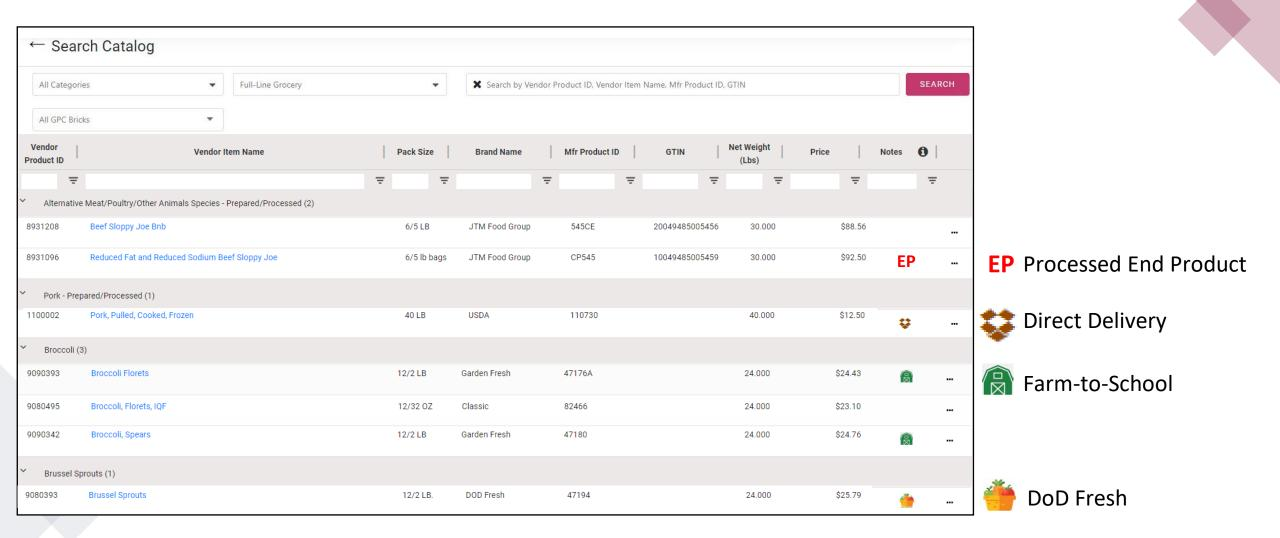
Category: Dry Goods Serving Size: 2 Ounce Servings per Pack: 60

Meal Components: 2 oz Grains Nutrients: 210 Calories, ... Allergens: Contains Wheat, ...

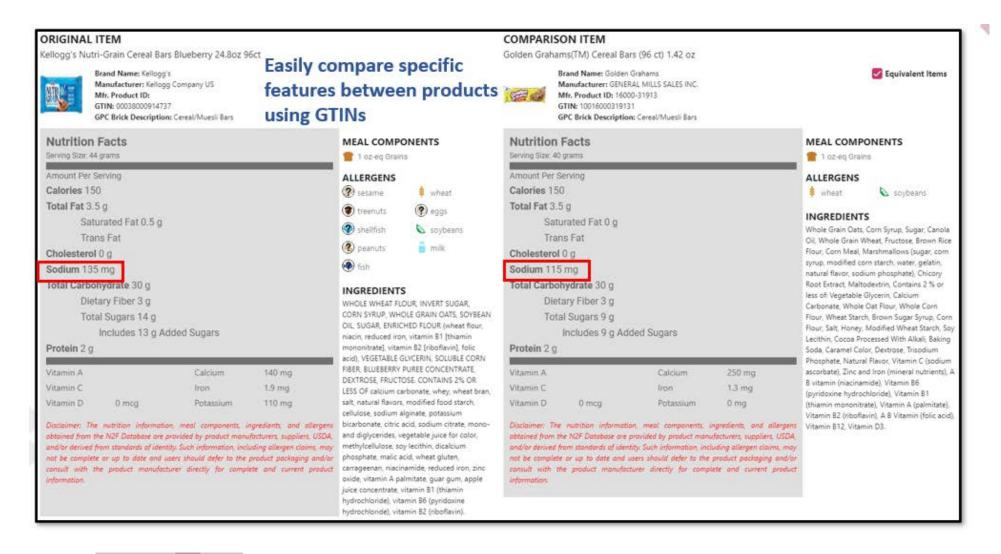
Ingredients: Whole Grain Wheat, ...

Prep: Ready to eat

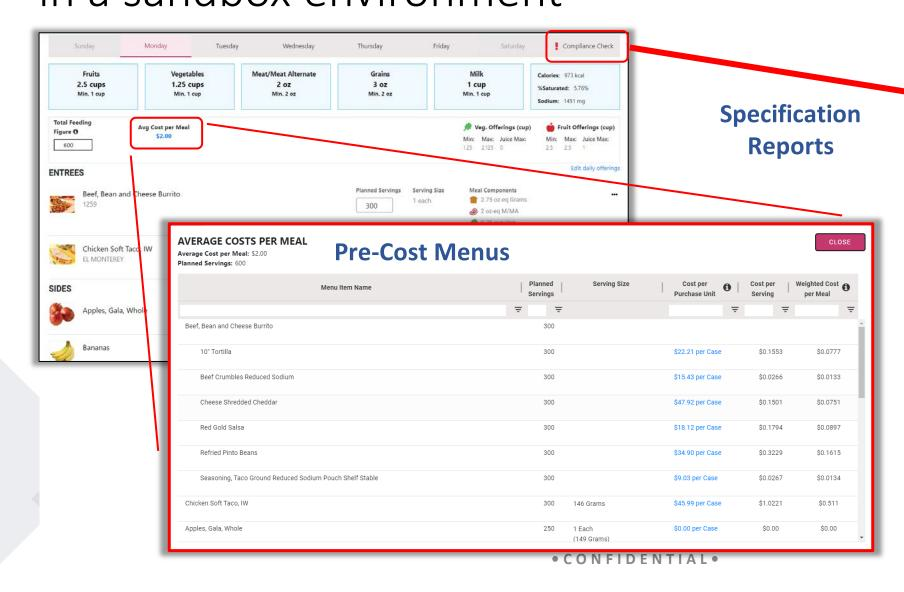
GDSN search tools can display special icons representing added value programs associated with a specific product and recipient agency



More GDSN Tools help make the best decisions – Side by side comparison of Commercial vs. processed USDA Foods



Analyze and pre cost alternate ingredients and recipes in a sandbox environment





More GDSN Connect Tools help make the best decisions – Compare Farm to school (grant eligible) foods v. Commercial or DoD Fresh



Farm-to-School



Commercial



DoD Fresh



Bottom Line: Special icons can assist operators with decision making information for long range planning deadlines

- Assure availability of needed allocations of Direct Delivered USDA Foods
- Properly scale up and calculate re-routing of some USDA Foods for Processed end products
- Optimize available Farm to School eligible items for grant dollars

Delivery Months

